SCOPE: This specification applies to – CVFXX0D6 - Plug

SPECIFICATIONS:

Number of poles: 2 – 12

Sides configuration: Right, locking screw flange

Pitch: 10.16 mm Voltage: 600V **Current: 15A**

Wire section: 0.05 - 2.5 mm² / 30 - 12 AWG Available approvals: UL, VDE, IMQ, CSA

Screw dimensions: M3

Insertion force per pole: max. 3 N Withdrawal force per pole: min. 1,5 N Recommended tightening Torque: 0.5 Nm

Stripping length: 7.5 mm

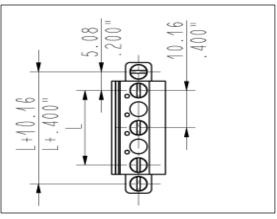
Operating temperature range: - 40°C to +105°C

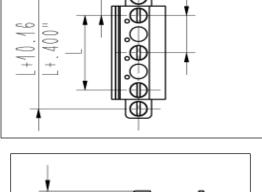
Contact resistance: <15 mOhm Insulation resistance: >1 GOhm

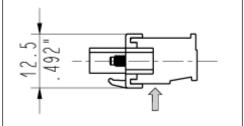
Screw material: Nickel-plated copper alloy Spring contact: Tin-plated copper alloy Clamp Tightening: Nickel-plated copper alloy Insulating housing material: PA polyamide

Color: Green (Standard)

DIMENSIONS:








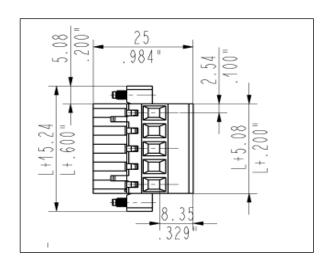
Mates with:

CIM series **CIMH** series **CPM** series









BlockMaster
Confidential and
Proprietary

BlockMaster Electronics

1400 Howard Street Elk Grove Village, IL. 60007 Toll Free: 800-595-8881 FAX: 847-956-1690 www.blockmaster.com

All dimensions are in MM unless otherwise specified

Drawing Number: CVFXX0D6	Plug
Date:	THE INFORMATION DISCLOSED HEREIN WAS ORIGINATED BY AND IS THE PROPERTY OF BLOCKMASTER ELECTRONICS INC. AND EXCEPT FOR USE EXPRESSLY GRANTED TO THE UNITED STATES GOVERNMENT BLOCKMASTER ELECTRONICS INC. RESERVES ALL PATENT PROPRIETARY DESIGN, USE, SALE, MANUFACTURING AND PRODUCTION RIGHTS THERETO. THIS DOES NOT APPLY TO VENDOR.
6/11/2017	