SCOPE: This specification applies to – MTBXX048 – Terminal Block

SPECIFICATIONS:

Number of poles: 2 – 25

Sides configuration: 55° Modular

Pitch: 3.5 mm Voltage: 300V Current: 12A

Wire section: 0.05 - 1.5 mm² / 28 - 16 AWG

Available approvals: UL, CUL, IEC

Screw dimensions: M2

Recommended tightening Torque: 0.2 Nm

Stripping length: 5 mm PCB thickness: 2.4 mm

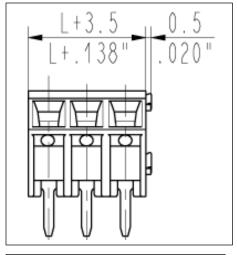
Operating temperature range: -40°C to + 105 °C

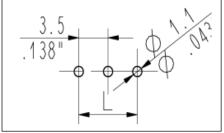
Contact resistance: <15 mOhm Insulation resistance: >1 GOhm

Screw material: Nickel-plated copper alloy Terminal contact: Nickel and tin on copper alloy Clamp tightening: Nickel-plated copper alloy Insulating housing material: PA polyamide

Color: Green (Standard)


DIMENSIONS:

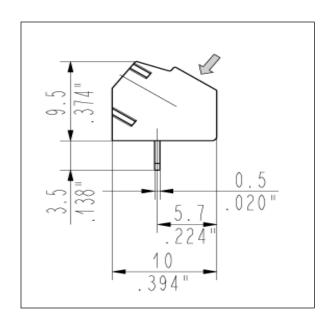












BlockMaster
Confidential and
Proprietary

BlockMaster Electronics

1400 Howard Street Elk Grove Village, IL. 60007 Toll Free: 800-595-8881 FAX: 847-956-1690

www.blockmaster.com

All dimensions are in MM unless otherwise specified

Drawing Number:
MTBXX048

Terminal Block

Date:

6/11/2017

THE INFORMATION DISCLOSED HEREIN WAS ORIGINATED BY AND IS THE PROPERTY OF BLOCKMASTER ELECTRONICS INC. AND EXCEPT FOR USE EXPRESSLY GRANTED TO THE UNITED STATES GOVERNMENT BLOCKMASTER ELECTRONICS INC. RESERVES ALL PATENT PROPRIETARY DESIGN, USE, SALE, MANUFACTURING AND PRODUCTION RIGHTS THERETO. THIS DOES NOT APPLY TO VENDOR.