## SCOPE: This specification applies to - PSBXX0H2 - Terminal Block

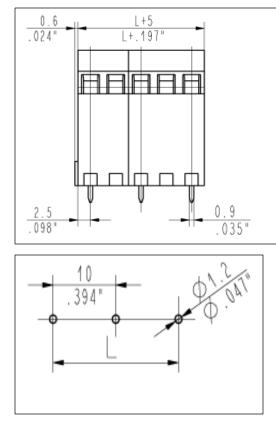
## **SPECIFICATIONS:**


Number of poles: 1 - 13 Side configuration: Modular, high tower Pitch: 10.0 mm Voltage: 600 V Current: 13.5 A Wire section: 0.05 - 1.5 mm<sup>2</sup> / 30 – 15 AWG Available approvals: UL, VDE, IMQ, CSA

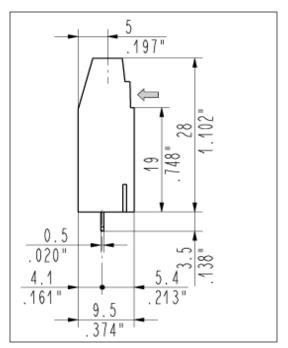
Screw dimensions: M3 Recommended Tightening torque: 0.5 Nm Stripping length: 6.0 mm PCB thickness max. 2.4 mm PCB hole diameter min. 1.2 mm Operating temperature range: -40°C to +110°C Contact resistance: <15 mOhm Insulation resistance: >1 GOhm

Screw material: Nickel-plated copper alloy Terminal contact: Nickel and tin on copper alloy Clamp tightening: Nickel-plated copper alloy Insulating housing material: PA polyamide Color: Green (Standard)

## **DIMENSIONS:**







 BlockMaster
 BlockMaster Electronics

 Confidential and
 1400 Howard Street

 Elk Grove Village, IL. 60007
 Elk Grove Village, IL. 60007

 Toll Free: 800-595-8881 FAX: 847-956-1690
 www.blockmaster.com

 All dimensions are in MM unless otherwise specified
 Drawing Number:

 PSBXX0H2
 Terminal Block

IS THE PROPERTY OF BLOCKMASTER ELECTRONICS INC. AND EXCEPT FOR USE EXPRESSLY GRANTED TO THE UNITED STATES GOVERNMENT BLOCKMASTER ELECTRONICS INC.RESERVES ALL

PATENT PROPRIETARY DESIGN, USE, SALE, MANUFACTURING AND PRODUCTION RIGHTS THERETO. THIS DOES NOT APPLY TO VENDOR.

Date:

6/11/2017

